

Maji Aamdar Shri. Babasaheb Patil Sarudkar Shikshan Sanstha's

Shri Shiv- Shahu Mahavidyalaya, Sarud,

Tal. Shahuwadi, Dist. Kolhapur- 416 214. (Affiliated to Shivaji University, Kolhapur.)

Phone No. Office (02329) 244328 Email- srd56.cl@unishivaji.ac.in Principal Mobile – 9421048948

Website - www.shrishivshahu.in

'B' Accredited by NAAC, Bangalore

President
Hon. Babasaheb Patil (Ex MLA)

Vice President Hon. Balasaheb Indulkar Principal Dr. H. T. Dinde

2.7.1 - Student Satisfaction Survey (SSS) on overall institutional performance.

• Scanned Copy of Student Satisfaction Survey (SSS).

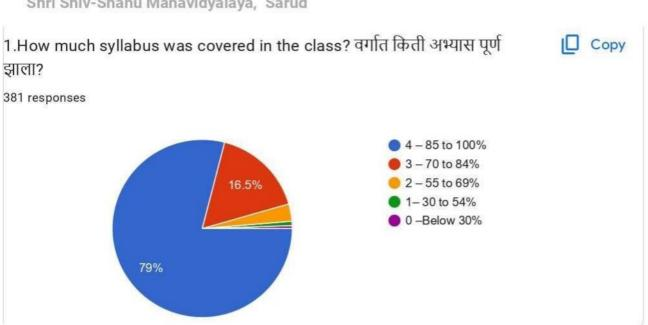


2.7.1 Student Satisfaction Survey

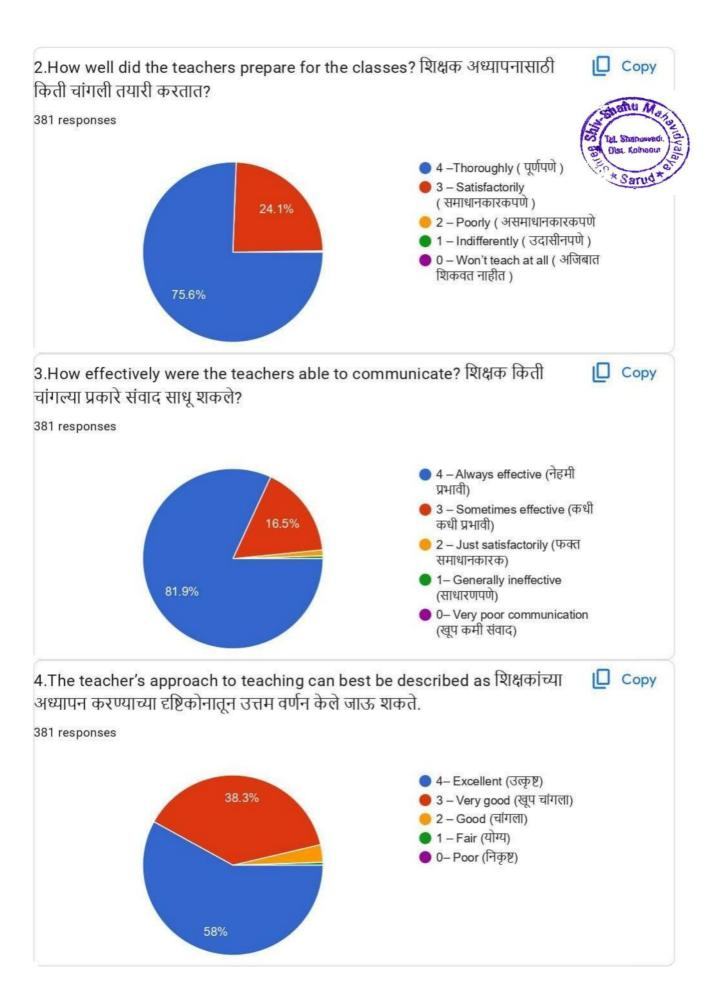


Result/ Analysis

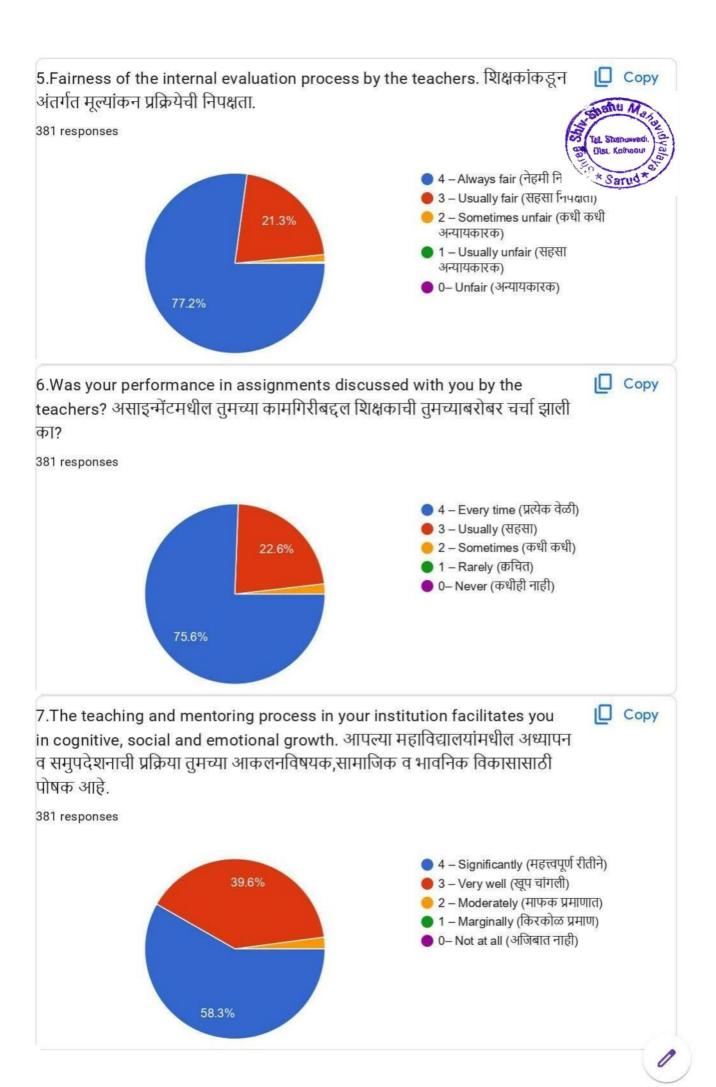
Shri Shiv-Shahu Mahavidyalaya, Sarud



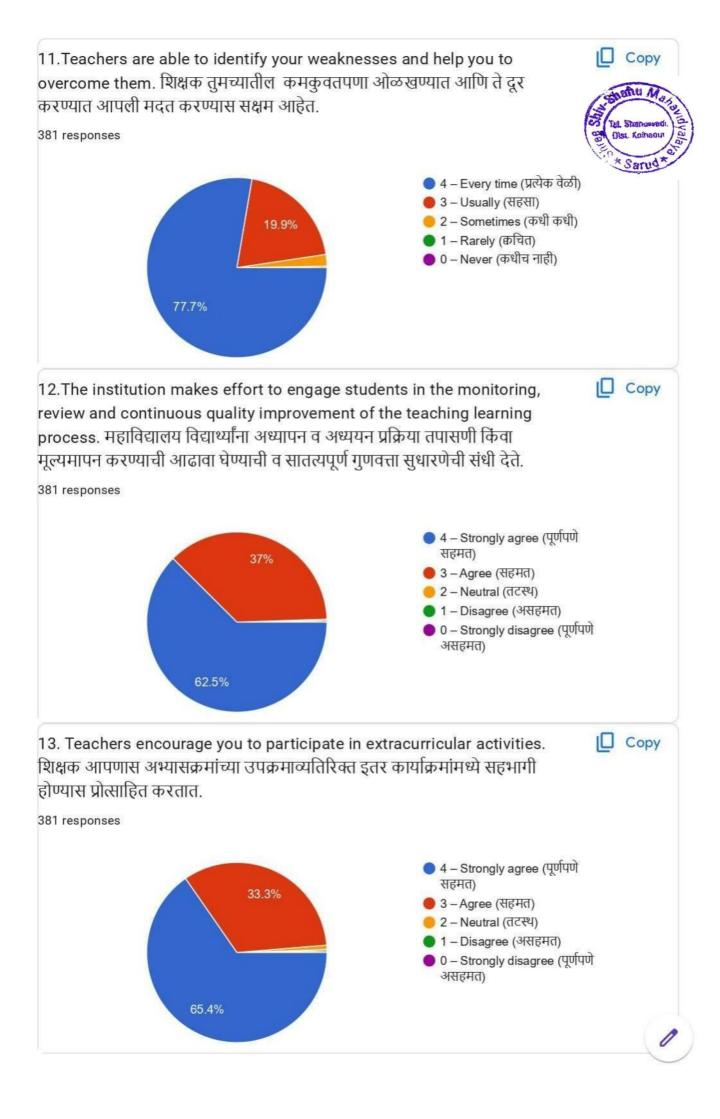


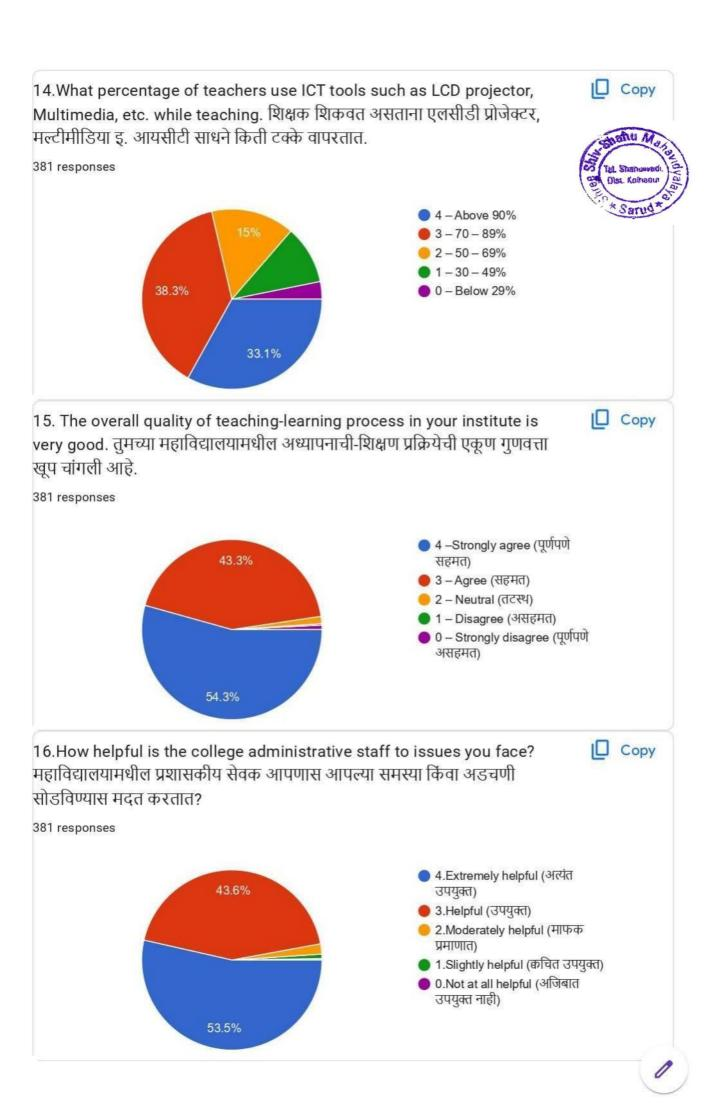


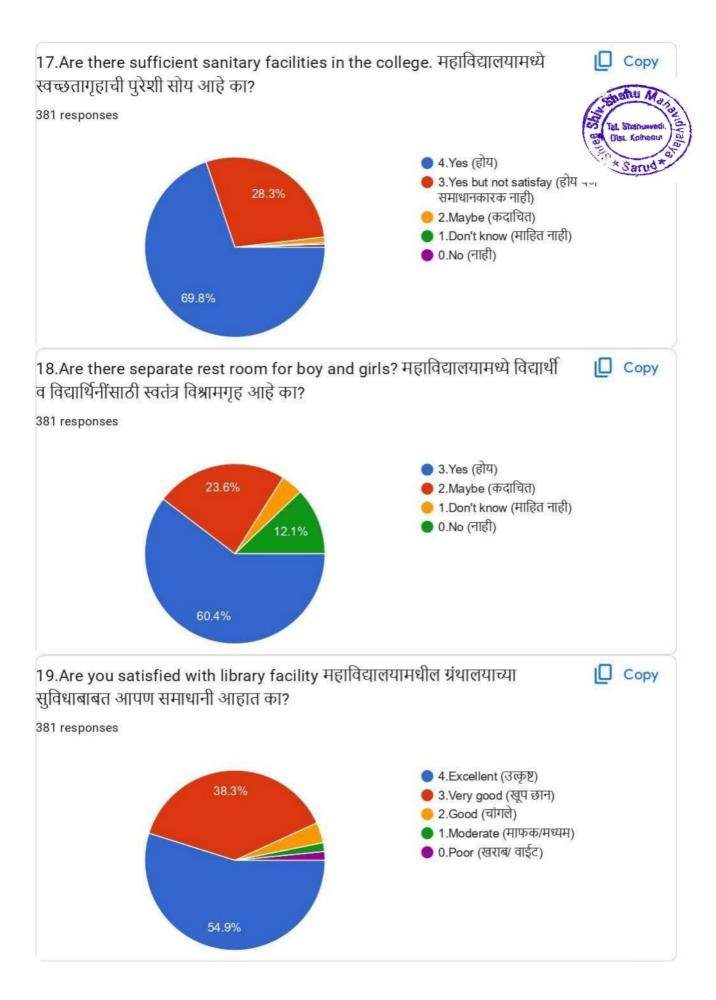




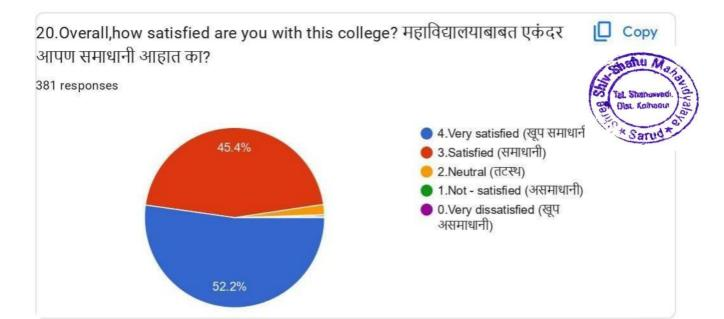
Copy 8. Teachers inform you about your expected competencies, course outcomes and programme outcomes. शिक्षक कोर्स पूर्ण झाल्यानंतरच्या विद्यार्थ्यांच्या अपेक्षित क्षमता, शिक्षणक्रम फलित व अभ्यासक्रम फलित याविषयी माहिती देतात. 381 responses Sarud 4 – Every time (प्रत्येक वेळी) 3 - Usually (सहसा) 22.3% 2- Sometimes (कधीकधी) 1 - Rarely (कचित) 0- Never (कधीच नाही) 75.1% 9. The teachers illustrate the concepts through examples and ☐ Copy applications. शिक्षक उदाहरणे आणि अनुप्रयोगाद्वारे संकल्पना स्पष्ट करतात. 381 responses 4 – Every time (प्रत्येक वेळी) 3 – Usually (सहसा) 21.8%) 2 – Sometimes (कधी कधी) 1- Rarely (क्वचित) 🕽 0 – Never (कधीच नाही) 75.3% Copy 10. The teachers identify your strengths and encourage you with providing right level of challenges. शिक्षक तुमचे सामर्थ्य ओळखतात आणि योग्य पातळीवर आव्हाने प्रदान करण्यास तुम्हाला प्रोत्साहित करतात. 381 responses) 4 – Fully (पूर्णपणे) 🕽 3 – Reasonably (तर्कसंगतपणे) 20.7% 2 - Partially (अंशतः) 1 – Slightly (किंचित) 🔵 0– Unable to (असमर्थ) 76.4%











SHRI SHIV-SHAHU MAHAVIDYALAYA, SARUD



Student Satisfaction Survey (SSS) 2023-2024

Sr.	Questions	No. of	No. of	No. of	No. of	Responses
No.		Responses	Responses	Responses	Responses	
1	How much of the syllabus was covered in the class?	85 to 100%	70 to 84%	55 to 69%	30 to 54%	Below 30%
	Student's Response	301 (79%)	63 (16.5%)	12 (3.1%)	3 (0.8%)	2 (0.5%)
2	How well do the teachers prepare for the classes?	Thoroughly	Satisfactorily	Poorly	Indifferently	Won't teach at all
	Student's Response	288 (75.6%)	92 (24.1%)	0 (0%)	1 (0.3%)	0 (0%)
3	How well were the teachers able to communicate?	Always effective	Sometimes effective	Just satisfactorily	Generally ineffective	Very poor communication
	Student's Response	312 (81.9%)	63 (16.5%)	4 (19%)	2 (0.5%)	0 (0%)
4	The teachers' approach to teaching can best be described as	Excellent	Very good	Good	Fair	Poor
	Student's Response	221 (58%)	146 (38.3%)	12 (3.1%)	2 (0.5%)	0 (0%)
5	Fairness of the internal evaluation process by the teachers	Always fair	Usually fair	Sometimes unfair	Usually, unfair	Unfair
	Student's Response	294 (77.2%)	81 (21.3%)	5 (1.3%)	0 (0%)	1 (0.3%)
6	Was your performance in assignments discussed with you?	Every time	Usually	Sometimes	Rarely	Never
	Student's Response	28 (75.6%)	86 (22.6%)	7 (1.8%)	0 (0%)	0 (0%)
7	The teaching and mentoring process in your institution facilitates you in cognitive, social and emotional growth	Significantly	Very well	Moderately	Marginally	Not at all
	Student's Response	222 (58.3%)	151 (49.6%)	8 (2.1%)	0 (0%)	0 (0%)
8	Teachers inform you about your expected competencies, course outcomes and programme outcomes	Every time	Usually	Sometimes	Rarely	Never
	Student's Response	286 (75.1)	85 (22.3)	8 (2.1%)	1 (0.3)	1 (0.3)
9	The teachers illustrate the concepts through examples and applications.	Every time	Usually	Sometimes	Rarely	Never
	Student's Response	287 (75.3%)	83 (21.8%)	10 (2.6%)	1 (0.3)	0 (0%)
10	The teachers identify your strengths and encourage you with providing right level of challenges	Fully	Reasonably	Partially	Slightly	Unable to
	Student's Response	291 (76.4%)	79 (20.7%)	5 (1.3%)	5 (1.3%)	1 (0.3%)

11	Teachers are able to identify your weaknesses and help you to overcome them.	Every time	Usually	Sometimes	Rarely	Never
	Student's Response	296 (77.7%)	76 (19.9%)	8 (2.1)	0 (0%)	1 (0.3)
12	The institution makes effort to engage students in the monitoring, review and continuous quality improvement of the teaching learning process.	Strongly agree	Agree	Neutral	Disagree	Strongly disagree
	Student's Response	238 (62.5%)	141 (37%)	1 (0.3%)	1 (0.3%)	0 (0%)
13	Teachers encourage you to participate in extracurricular activities	Strongly agree	Agree	Neutral	Disagree	Strongly disagree
	Student's Response	249 (65.4%)	127 (33.3%)	3 (0.8%)	1 (0.3%)	1 (0.3%)
14	What pe percentage of teachers use ICT tools such as LCD projector, Multimedia, etc. while teaching.	Above 90%	70-89%	50-69%	30-49%	Below 29%
	Student's Response	126 (33.1%)	146 (38.3%)	57 (15%)	40 (10.5%)	12 (3.1%)
15	The overall quality of teaching- learning process in your institute is very good	Strongly agree	Agree	Neutral	Disagree	Strongly disagree
	Student's Response	207 (54.3%)	165 (43.3%)	5 (1.3%)	1 (0.3%)	3 (0.8%)
16	How helpful is the college administrative staff to issues you face?	Extremely helpful	Helpful	Moderately helpful	Slightly helpful	Not at all helpful
	Student's Response	204 (53.5%)	166 (43.6%)	7 (1.8)	3 (0.8)	1 (0.3%)
17	Are the sufficient sanitary facilities the college?	Yes	Yes, but not satisfy	Maybe	Don't know	No
	Student's Response	266 (69.8%)	108 (28.3%)	4 (1%)	1 (0.3%)	2 (0.5%)
18	Is there separate rest room for boy and girls?	Yes	Maybe	Don't know	No	
	Student's Response	230 (60.4%)	90 (23.6%)	15 (3.9%)	46 (12.1%)	
19	Are you satisfied with library Facility?	Excellent	Very good	Good	Moderate	Poor
	Student's Response	209 (54.9%)	146 (38.3%)	14 (3.7%)	6 (1.6%)	6 (1.6%)
20	Overall, how satisfied are you with this college?	Very satisfied	Satisfied	Neutral	Not- satisfied	Very dissatisfied
	Student's Response	199 (52.2%)	173 (45.4%)	7 (1.8%)	1 (0.3%)	1 (0.3%)



Maji Aamdar Shri. Babasaheb Patil Sarudkar Shikshan Sanstha's

Shri Shiv- Shahu Mahavidyalaya, Sarud,

Tal. Shahuwadi, Dist. Kolhapur- 416 214. (Affiliated to Shivaji University, Kolhapur.)

Phone No. Office (02329) 244328 Email- srd56.cl@unishivaji.ac.in

Principal: Mobile - 9421048948

Website - www.shrishivshahu.in 'B' Accredited by NAAC, Bangalore

President

Vice President

Principal

Hon. Babasaheb Patil (Ex MLA)

Hon. Balasaheb Indulkar

Dr. HT. Dinde

Student Satisfaction Survey (SSS)

Academic Year: 2023-2024

REPORT

In order to know and analyze how much students are satisfied with the teaching and learning process adopted by the institution, every year we conduct online satisfaction survey of the students. Questions pertaining to curriculum completion, teachers' preparation, their ability to communicate, their teaching approach, the evaluation process and post- evaluation discussion, students' social and emotional growth, their competencies with regard to POs and COs, guidance from teachers in identifying and overcoming weaknesses, their encouragement to students in activity participation,, use of ICT, sanitary access, library facilities and overall quality of teaching learning process are the areas which students are expected to respond to in the survey.

As a result, the SSS conducted for the year 2023-24 shows that 52.2% (199) students are very satisfied with the college; 45.4% (173) are satisfied; 0.3% (1) not satisfied whereas 0.3% (1) student is very dissatisfied. 1.8 % (7) students have preferred to be neutral in their responses.



shri Shiv-Shahu Mahavidvalaya, Sarud Tal. Shahuwadi, Dist. Kolhapur